

310 SERIES

SPECIFICATIONS SHEET

TILT-TO-LOAD DRUM TUMBLERS

Feature Power-Tilt to Enable Easv. Floor-Level Loadina

Mixing in a Closed Drum Means Fewer Hazards

Using a Morse Drum Rotator eliminates spills, splashing of dangerous contents on workers, and risk of contamination. Now you can get the benefits of mixing inside closed shipping drums and have the machine do the work of loading and unloading itself!

Morse 310 Series models accept the drum upright at floor level. The user controls hydraulic tilting action that raises the drum into position for rotating. A second valve allows the operator to start and stop the hydraulic motor that drives rotation. Minimize time, labor and operating cost by efficiently moving drums into mixing position. Rotate various sized drums, weighing up to 800 Lb. (363 kg) at 5 to 20 RPM.

- Rotate closed plastic, steel, or fiber drum
- Thorough corner-over-corner mixing action
- Save time, labor and money
- Use a separate drum for each batch
- No container to purge between batches











1. Load Upright Drum

Load drum into lowered drum holder with hinged ratchet plate and the top clamps both open.

2. Secure Drum in Holder

Secure drum in the rotator using the web strap and ratchet, and tightening the top clamps (inset).

Power Lift and Rotate

Turn motor on to activate hydraulics. Raise drum to the top position by raising the TILT control valve. Raise the ROTATE control valve to begin rotating.



(#) morsedrum.com



@ service@morsedrum.com



(315) 437-8475



103 Kuhn Road, Syracuse, NY, 13208 USA



	DD1114 DD14	MOTOR INFORMATION					CONTROL	OW PD
MODEL	DRUM RPM (22.5" DIA.)	MOTOR STYLE	НР	PHASE	MOTOR VOLTAGE	AMP DRAW	CONTROL PACKAGE	GUARD ENCLOSURE KIT
					115	23 †	CP-310-1-115 *	
310-1	5 to 20	60 Hz TEFC	2	1	208	12	OD 710 1 070 +	GEK-310-1
					230	11.5	CP-310-1-230 *	
	5 to 20	60Hz TEFC	2	3	208	5.3	CP-310-3-230 *	GEK-310-3
310-3					230	5.0		
					460	2.5	CP-310-3-460 *	
310-3-575	5 to 20	60Hz TEFC	2	3	575	2.0	CP-310-3-575 *	GEK-310-3
	5 to 20	60Hz Explosion proof **	2	1	115	21†	CP-310-E1-115 *	GEK-310-E1
310-E1					208	11.5	CP-310-E1-208 *	
					230	10.5	CP-310-E1-230 *	
	5 to 20	60Hz Explosion proof	2	3	208	5.3	CP-310-E3-208 *	GEK-310-E3
310-E3					230	5.0	CP-310-E3-230 *	
		**			460	2.5	CP-310-E3-460 *	
310-A	5 to 12	Air Motor ***	-	-	-	-	Air Controls are included with model 310-A ***	GEK-310-A
MODELS FOR COUNTRIES WITH 50HZ POWER SUPPLY								
310-1-50	4 to 16	50Hz TEFC	2	1	220	9.7	CP-310-1-220-50 *	GEK-310-1
310-3-50	4 to 16	50Hz TEFC	2	3	230	5.0	CP-310-3-230-50 *	- GEK-310-3
310-3-50					400	2.9	CP-310-3-400-50 *	
310-E1-50	4 to 16	50Hz Explosion proof **	2	1	220	9.8	CP-310-E1-220-50 *	GEK-310-E1
710 EZ E0	4 to 16	50Hz Explosion proof **	2	3	230	5.5	CP-310-E3-230-50 *	GEK-310-E3
310-E3-50					400	3.2	CP-310-E3-400-50 *	

^{*} ONLY NON-Explosion Proof AC Control Packages include a pre-wired control box. Explosion-proof Control Packages have no wiring from the NEMA 7/9 control box to the motor. Please consult an electrician to complete the wiring in accordance to local code.

[†] Requires 30 Amp circuit, and can have amp spikes higher than that.

CRATES FOR EXPORT					
EXPORT CRATE DESCRIPTION					
3212X-P	Fully Enclosed Crate for Export of (1) Tilt-To-Load Drum Tumbler				
4463X-P	Fully Enclosed Crate for Export of (1) Guard Enclosure Kit				
5480X-P	Fully Enclosed Crate for Export of (1) Tilt-To-Load Drum Tumbler, (1) Control Package and (1) Guard Enclosure Kit				



^{**} Explosion-proof motors are rated for Class I Group D, and Class II Groups F and G.

^{***} Air powered model requires plant air at 50 to 60 PSI and flowing at a rate of 60 SCFM. Filter, Regulator, Lubricator and valve are included with drum Tumbler model 310-A.

TILT-TO-LOAD DRUM TUMBLERS

Tumble a plastic, steel or fiber drum:

- 29" to 37" (74 to 94 cm) tall
- 18" to 23.5" (46 to 60 cm) in diameter

Rotate your drum at:

- 5 to 20 RPM for 60Hz AC models
- 4 to 16 RPM for 50Hz AC models
- 5 to 12 RPM for Air model

Capacity:

- 800 Lb. (363 kg) Full Drum
- 400 Lb. (181 kg) Half-Full Drum

Half-full Capacity is an indication of the capacity for tilting an unbalanced, bottom-heavy drum. A partially full drum with an unbalanced and shifting load is harder to tilt than a full drum.

Optional Hydraulic Oil Cooler for applications requiring a higher service factor, such as longer run times or operating in areas with high ambient temperature.

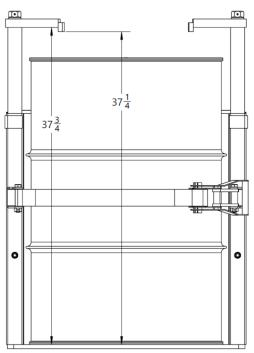
- Factory Installed Option # 5014i-P on AC model
- Kit # 5014KIT-P for customer to install on AC model







DRUM HOLDER (PART # 5801-P) SHOWN WITH CLAMPS AT HIGHEST POSITION







Control Packages (sold separately)

Select the appropriate Control Package for each model and your power supply. Use power controls to start and stop drum rolling. The control mast can be positioned outside the Safety Enclosure on either the left or right side, or at the back of Drum Tumbler.

AC Control Package (sold separately) NEMA 4/12 for NON-Hazardous Areas

Includes Control Box with:

- Timer adjusts from a few seconds to 16 hours
- Start and Stop Buttons
- Red Emergency Stop Button
- Lockable Main Disconnect to shut off & lock out power to unit
- Wire terminals for external connection of safety interlock switch



Control Station

Control Mast and Air Controls Included with Model 310-A



Air Controls Include:

- Filter, Regulator and Lubricator (FRL)
- On / Off Valve



Explosion Proof AC Control Box NEMA 7/9 for Hazardous Areas

Includes Control Box with:

- Start and Stop Buttons
- Wire terminals for external connection of safety interlock switch

CONTROL PACKAGE	DESCRIPTION	MINIMUM POWER SUPPLY REQUIRED	POWER SUPPLY
CP-310-1-115 *	Control Package for 310-1	30 Amp	1-Phase 115V 60Hz
CP-310-1-230 *	Control Package for 310-1	15 Amp	1-Phase 230V 60Hz
CP-310-1-220-50	Control Package for 310-1-50	15 Amp	1-Phase 220V 50Hz
CP-310-3-230 *	Control Package for 310-3	15 Amp	3-Phase 230V 60Hz
CP-310-3-460 *	Control Package for 310-3	10 Amp	3-Phase 460V 60Hz
CP-310-3-230-50	Control Package for 310-3-50	10 Amp	3-Phase 230V 50Hz
CP-310-3-400-50	Control Package for 310-3-50	10 Amp	3-Phase 400V 50Hz
CP-310-3-575	Control Package for 310-3-575	10 Amp	3-Phase 575V 60Hz
CP-310-E1-115 *	Control Package for 310-E1, Explosion-Proof	30 Amp	1-Phase 115V 60Hz
CP-310-E1-208 *	Control Package for 310-E1, Explosion-Proof	15 Amp	1-Phase 208V 60Hz
CP-310-E1-230 *	Control Package for 310-E1, Explosion-Proof	15 Amp	1-Phase 230V 60Hz
CP-310-E1-220-50 *	Control Package for 310-E1-50, Explosion-Proof	15 Amp	1-Phase 220V 50Hz
CP-310-E3-208 *	Control Package for 310-E3, Explosion-Proof	15 Amp	3-Phase 208V 60Hz
CP-310-E3-230 *	Control Package for 310-E3, Explosion-Proof	15 Amp	3-Phase 230V 60Hz
CP-310-E3-230-50 *	Control Package for 310-E3-50, Explosion-Proof	15 Amp	3-Phase 230V 50Hz
CP-310-E3-460 *	Control Package for 310-E3, Explosion-Proof	10 Amp	3-Phase 460V 60Hz
CP-310-E3-400-50 *	Control Package for 310-E3-50, Explosion-Proof	10 Amp	3-Phase 400V 50Hz



Guard Enclosure Kits (sold separately)

Enclosures with Safety Interlock to Meet OSHA Requirements

Guard Enclosures for Morse Tilt-To-Load Drum Tumblers have a safety interlock to automatically shut off the Drum Tumbler when the gate is opened. Open the enclosure gate, place your drum onto the drum Tumbler, then close the gate to allow operation. Connections are included for air powered model only. Morse Control Packages provide controls and connections for AC models.

All Morse Control Packages include a low-voltage transformer and wire terminals required to connect the external safety interlock switch of these Guard Enclosure Kits. Morse Control Packages and Enclosures meet OSHA regulations ONLY when installed properly with safety interlock.

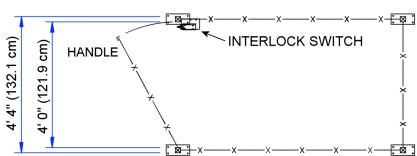
Install all Morse Rotators in accordance with local requirements for enclosure and safety interlock, etc. One way to accomplish this is with a Morse enclosure with safety interlock, so the rotator automatically turns off when enclosure door is opened. Power connections and motor controls must also comply with applicable local codes.

For OSHA compliance in the USA, see OSHA subpart 0.1910.212 (a) (4) "Barrels, containers, and drums. Revolving drums, barrels, and containers shall be guarded by an enclosure which is interlocked with the drive mechanism, so that the barrel, drum, or container cannot revolve unless the guard enclosure is in place."

GUARD ENCLOSURE KIT	DESCRIPTION	GATE SWITCH
GEK-310-1	Fits Tilt-To-Load Drum Tumbler with 1-phase electric motor	AC
GEK-310-3	Fits Tilt-To-Load Drum Tumbler with 3-phase electric motor	AC
GEK-310-E1	Fits Tilt-To-Load Drum Tumbler with Explosion-proof 1-phase electric motor	AC
GEK-310-E3	Fits Tilt-To-Load Drum Tumbler with Explosion-proof 3-phase electric motor	AC
GEK-310-A	Fits Tilt-To-Load Drum Tumbler with Air motor	Air



4' (121.9 cm) Wide Hinge Door Opening



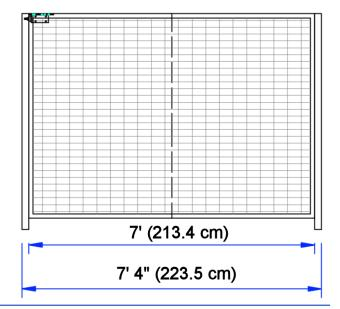
(Shown with Drum Tumbler and Control Package each sold separately)

Guard Enclosure with safety interlock

DOOR PANEL 3.25" (8.26 cm)

Outside Post-to-Post Dimensions of Enclosures

L88" x W52" x H63.25" (224 x 132 x 161 cm)





morsedrum.com



service@morsedrum.com



(315) 437-8475



103 Kuhn Road, Syracuse, NY, 13208 USA

