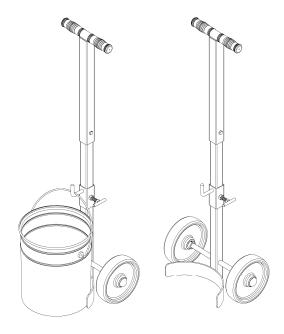


Model 152-5

5-Gallon Pail Truck

SN 0511 to Current (MMYY) or 400000 to Current



Assembly Instructions

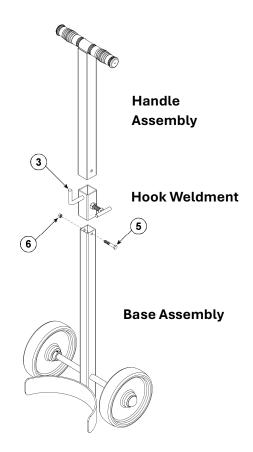
This design requires some assembly and saves on shipping charges.

- 1. Slide the Base Assembly tube through the Hook Weldment (item 3) and into the Handle Assembly tube and align drilled holes.
- 2. Insert bolt (item 5) through the aligned holes and secure with Lock Nut (item 6) to fasten the Handle Assembly to the Base Assembly.

Note: Slide the Hook Weldment on the Base Assembly tube and tighten with T-screw at position to engage the handle of your pail.

Pail*PRO*™ Model 152-5 5-Gallon Pail Truck

Capacity: 150 Lb. (68 kg)





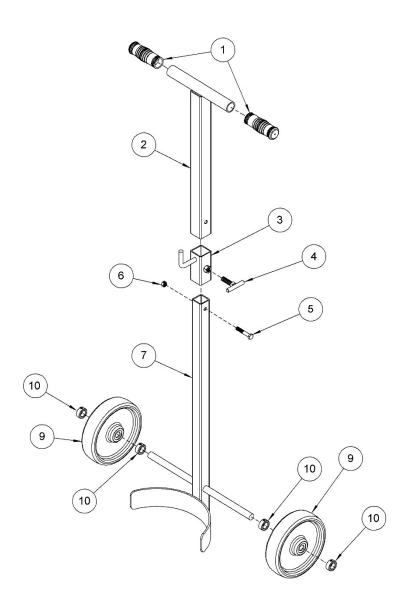
WARNING - This product can expose you to chemicals including barium sulfate, cobalt, titanium dioxide, and 2-methylimidazole, which are known to the State of California to cause cancer, and bisphenol-A, which is known to the State of California to cause birth defects or other reproductive harm. For more information go to www.P65Warnings.ca.gov



Model 152-5

5-Gallon Pail Truck

SN 0511 to Current (MMYY) or 400000 to Current



ITEM	QTY.	PART NUMBER	DESCRIPTION
1	2	83-P	GRIP, HANDLE, 1-1/4 X 4-1/2
2	1	4980-P	HANDLE WELD, 152-5
3	1	4977-P	HOOK WELD, 152-5
4	1	1372-P	TEE HANDLE, BRACKET ASM, 1-1/2
5	1	82-P	HHCS, 3/8-16 X 2-1/4 GR2
6	1	1169-P	NUT, 3/8-16 REV HEX LOCK
7	1	4973-P	FRAME WELD, PAIL TRUCK
9 *	2	87-P	WHEEL, MORTUF, 8", 3/4" BRG
10 *	4	15-P	COLLAR, 3/4" ID
* Recommended spare parts			