

MORSEM




456 SERIES SPECIFICATIONS SHEET

HYDRA-LIFT DRUM ROLLERS

Built-in Hydraulics Tilt Upright Drum to Horizontal Position

Mixing In Closed Drum Means Fewer Hazards

- Ergonomic powered hydraulics tilt drum from upright over to rolling position
- Save time, labor and money by mixing inside a closed drum
- Remix settled ingredients, and integrate new components
- Eliminate transfer and clean-up
 - Use separate drum for each batch
 - No container to purge between batches
 - Nothing to insert into drum
 - Drums make economical mixing vessels
- Maximum ambient operating temperature: 130° F (54° C)





Simply use a drum truck, like model **160-WP** shown above, to load the drum onto the Hydra-Lift Drum Roller—an easy method for loading and unloading the drum.



Lift the drum using your hoist or crane along with the Belowthe-Hook Drum Lifter – model **92** pictured.

Load Upright Drum at Floor Level with Drum Truck or Crane

morsedrum.com
 @ service@morsedrum.com

Series 456 Spec Sheet

(315) 437-8475

ବୁନ୍କୁ 103 Kuhn Road, Syracuse, NY, 13208 USA (Updated February 2025)

Copyright 2025 - Morse Mfg. Co., Inc.





Utilize the built-in hydraulic system to tilt an upright drum into a horizontal position for rolling. • 456-1 Hydra-Lift Drum Roller

• CP-456-1-115 Control Package (sold separately) Shown without enclosure for clarity.



Rotate a 55-gallon (210L) drum with a variablespeed hydraulic drive, adjustable from 5 to 17 RPM (4 to 14 RPM on 50Hz models).


Hydra-Lift Drum Rollers can eliminate spills, splashing of dangerous contents on workers, and risk of contamination. Mix inside closed shipping drums and have the machine do the work of loading and unloading itself!

Load an upright drum into the Hydra-Lift Drum Roller. You control the hydraulic tilting action that places the drum down onto the rotator wheels. Then use a second control to start and stop the hydraulic motor that drives rotation.

Minimize time, labor and extra equipment of getting drum into mixing position.

- Roll a 22.5" (57.2 cm) diameter drum from 5 to 17 RPM, or 4 to 14 RPM on 50Hz models.
- Capacity: 1000 Lb. (454 kg) liquid load, 400 Lb. (182 kg) dry load.
 A shifting dry load exerts greater stress on the drum rotator than the fluid motion of a liquid load.
- Roll a Drum: 6" to 26" (15.25 to 66 cm) in diameter, and with 40" (102 cm) maximum length

OPTIONS



Roll a 5-Gallon Pail

Kit # 1-5-1

Bolt-on Idler Attachment to roll 1 to 5 gallon (3.8 to 18.9 liter) cylinder on Hydra-Lift Drum Roller. Spacers adjust for up to 18" (45.7 cm) tall pail. Roll 5-gallon can at approximately double RPM of a 55-gallon (210 liter) drum. Easily remove Idler to return to rolling a drum.



Roll a Plastic Drum

Option # POLY-456

Factory Installed option REQUIRED to safely roll a plastic drum. Includes extra wheels to support flexible soft-sided plastic drum, and end stop to prevent drum from traveling length-ways. This is a factory installed OPTION on a NEW Hydra-Lift Drum Roller. It is NOT a drum roller by itself.

Kit # POLY-456FI

Kit for CUSTOMER to install on EXISTING Hydra-Lift Drum Roller.

(315) 437-8475



Loading Upright Drum [13mm] Ø.51in [521mm] [692mm] [610mm] 24" 27-1-" $20\frac{1}{2}$ " 0 [1708mm] 67.26in $\begin{bmatrix} 1368 \text{mm} \end{bmatrix}$ $53\frac{7}{8}$ " [68mm] FLOOR . 2.68in

Copyright 2025 - Morse Mfg. Co., Inc.

(a) service@morsedrum.com

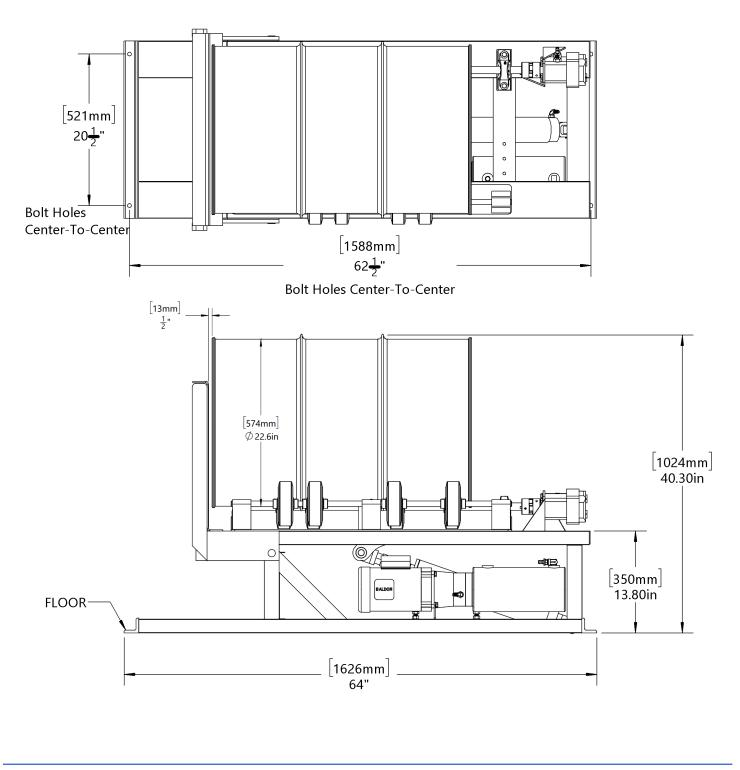
(morsedrum.com)

(315) 437-8475

Series 456 Spec Sheet



Drum in Rolling Position



(315) 437-8475



		HYDRA-LIFT DRUM ROLLE	CONTROL PACKAGES SEE PAGE 6	GUARD ENCLOSURE KITS SEE PAGE 4				
	DRUM RPM (22.5" DIA.)	MOTOR INFORMATION						
MODEL #		MOTOR STYLE	HP	PHASE	MOTOR VOLTAGE	AMP DRAW	OPTION #	OPTION #
456-1	5 to 17	60 Hz TEFC	1	1	115	12.8	CP-456-1-115 *	GEK-456-1
					208	7.0	CP-456-1-230 *	
					230	6.4		
456-1-50	4 to 14	50Hz TEFC	1	1	220	6.2	CP-456-1-220-50 *	GEK-456-1
	5 to 17	60Hz TEFC	1	3	208	3.1	CP-456-3-230 *	GEK-456-3
456-3					230	3.0		
					460	1.5	CP-456-3-460 *	
456-3-50	4 to 14	50Hz TEFC	1	3	230	3.1	CP-456-3-230-50 *	- GEK-456-3
400-3-50					400	1.8	CP-456-3-400-50 *	
456-3-575	5 to 17	60Hz TEFC	1	3	575	1.2	CP-456-3-575 *	GEK-456-3
	5 to 17	60Hz Explosion proof **	1	1	115	13	CP-456-E1-115 *	GEK-456-E1
456-E1					208	6.7	CP-456-E1-208 *	
					230	6.5	CP-456-E1-230 *	
456-E1-50	4 to 14	50Hz Explosion proof [†]	1	1	220	6.2	CP-456-E1-220-50 *	GEK-456-E1
	5 to 17	60Hz Explosion proof **	1	3	208	3.1	CP-456-E3-208 *	GEK-456-E3
456-E3					230	3.0	CP-456-E3-230 *	
					460	1.5	CP-456-E3-460 *	
	4 to 14	50Hz Explosion proof **	1	3 -	230	3.5	CP-456-E3-230-50 *	- GEK-456-E3
456-E3-50					400	2.0	CP-456-E3-400-50 *	
456-E3-575	5 to 17	60Hz Explosion proof **	1	3	575	1.2	CP-456-E3-575 *	GEK-456-E3
456-A	5 to 17	Air Motor ***	-	-	-	-	Air Controls are included with model 456-A ***	GEK-456-A

* ONLY NON-Explosion Proof AC Control Packages include a pre-wired control box. Explosion-proof Control Packages have no wiring from the NEMA 7/9 control box to the motor. Please consult an electrician to complete the wiring in accordance to your local code. * ONLY NON-Explosion Proof AC Control Packages include a pre-wired control box. Explosion-Proof Control Packages have no wiring from the

NEMA 7/9 control box to the motor. Please consult an electrician to complete the wiring in accordance to your local code.

** Explosion-proof motors are rated for Class I Group D, and Class II Groups F and G.

*** Air powered model requires plant air at 40 to 60 PSI and flowing at a rate of 40 SCFM. Filter, Regulator, Lubricator and valve are included with drum roller model 456-A.

 $^{\rm +}$ Model 456-E1-50 has explosion-proof motor rated for Class 1 Group D.

CRATES FOR EXPORT				
EXPORT CRATE # DESCRIPTION				
2848X-P	Fully Enclosed Crate for Export of ${ m @}$ Hydra-Lift Drum Roller, with or without ${ m @}$ Control Package			
4463X-P	Fully Enclosed Crate for Export of ${\mathbb O}$ Guard Enclosure Kit			
5516X-P	Fully Enclosed Crate for Export of [®] Hydra-Lift Drum Roller, [®] Control Package and [®] Guard Enclosure Kit			

m 🕟 (315) 437-8475



Air Controls are Included with Model 456-A



Air Controls Include: Filter, Regulator and Lubricator (FRL), On / Off Valve

Control Packages (sold separately)

Select the appropriate Control Package for each model, and your power supply. Use power controls to start and stop drum rolling. The control mast can be positioned outside the Safety Enclosure on either the left or right side, or at the back of Drum Roller.

AC Control Package NEMA 4/12 for NON-Hazardous Areas

Includes Control Box with:

- Timer adjusts from a few seconds to 16 hours
- Start and Stop Buttons
- Red Emergency Stop Button
- Lockable Main Disconnect to shut off and lock out power to the unit
- Wire terminals for external connection of safety interlock switch



Explosion Proof AC Control Package NEMA 7/9 for Hazardous Areas

Includes Control Box with:

- Start and Stop Buttons
- Wire terminals for external connection of safety interlock switch

CONTROL PACKAGE #	DESCRIPTION	MINIMUM POWER SUPPLY REQUIRED	POWER SUPPLY
CP-456-1-115 *	Control Package for 456-1	20 Amp	1-Phase 115V 60Hz
CP-456-1-230 *	Control Package for 456-1	15 Amp	1-Phase 230V 60Hz
CP-456-1-220-50	Control Package for 456-1-50	15 Amp	1-Phase 220V 50Hz
CP-456-3-230 *	Control Package for 456-3	15 Amp	3-Phase 230V 60Hz
CP-456-3-460 *	Control Package for 456-3	15 Amp	3-Phase 460V 60Hz
CP-456-3-230-50	Control Package for 456-3-50	15 Amp	3-Phase 230V 50Hz
CP-456-3-400-50	Control Package for 456-3-50	15 Amp	3-Phase 400V 50Hz
CP-456-3-575	Control Package for 456-3-575	15 Amp	3-Phase 575V 60Hz
CP-456-E1-115 *	Control Package for 456-E1, Explosion-Proof	20 Amp	1-Phase 115V 60Hz
CP-456-E1-208 *	Control Package for 456-E1, Explosion-Proof	15 Amp	1-Phase 208V 60Hz
CP-456-E1-230 *	Control Package for 456-E1, Explosion-Proof	15 Amp	1-Phase 230V 60Hz
CP-456-E1-220-50 *	Control Package for 456-E1-50, Explosion-Proof	15 Amp	1-Phase 220V 50Hz
CP-456-E3-208 *	Control Package for 456-E3, Explosion-Proof	15 Amp	3-Phase 208V 60Hz
CP-456-E3-230 *	Control Package for 456-E3, Explosion-Proof	15 Amp	3-Phase 230V 60Hz
CP-456-E3-230-50 *	Control Package for 456-E3-50, Explosion-Proof	15 Amp	3-Phase 230V 50Hz
CP-456-E3-460 *	Control Package for 456-E3, Explosion-Proof	15 Amp	3-Phase 460V 60Hz
CP-456-E3-400-50 *	Control Package for 456-E3-50, Explosion-Proof	15 Amp	3-Phase 400V 50Hz
CP-456-E3-575 *	Control Package for 456-E3-575, Explosion-Proof	15 Amp	3-Phase 575V 60Hz

Timer Lockable Main Disconnect in Start Button Start Button Stop Button

Copyright 2025 - Morse Mfg. Co., Inc.

() morsedrum.com

(a) service@morsedrum.com (b) (315) 437-8475

ଡ଼୍ଗ 103 Kuhn Road, Syracuse, NY, 13208 USA



Guard Enclosure Kits with Safety Interlock (sold separately)

Comply with OSHA Requirements with a Morse Guard Enclosure Kit (Sold Separately)

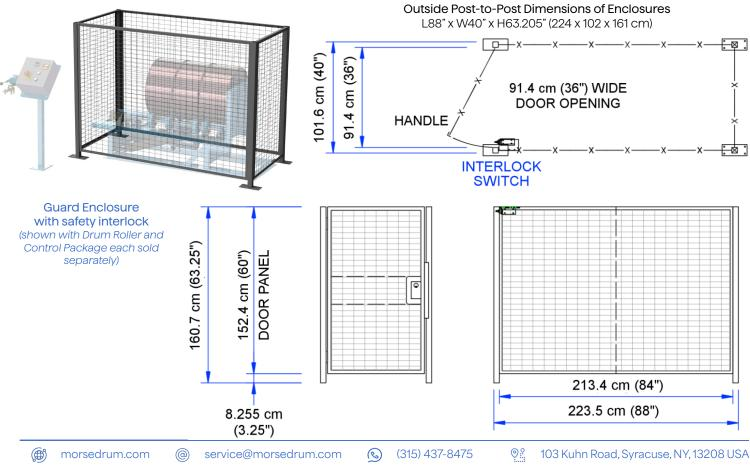
Guard Enclosures for Morse Hydra-Lift Drum Rollers have a safety interlock to automatically shut off the drum roller when the gate is opened. Open the enclosure gate, place your drum onto the drum roller, then close the gate to allow operation. Connections are included for air powered model only. Morse Control Packages (page 3) provide controls and connections for AC models.

All Morse Control Packages (see page 3) include a low-voltage transformer and wire terminals required to connect the external safety interlock switch of these Guard Enclosure Kits. Morse Control Packages and Enclosures meet OSHA regulations ONLY when installed properly with safety interlock.

Install all Morse Rotators in accordance with local requirements for enclosure and safety interlock, etc. One way to accomplish this is with a Morse enclosure with safety interlock, so the rotator automatically turns off when enclosure door is opened. Power connections and motor controls must also comply with applicable local codes.

For OSHA compliance in the USA, see OSHA subpart 0.1910.212(a) (a) "Barrels, containers, and drums. Revolving drums, barrels, and containers shall be guarded by an enclosure which is interlocked with the drive mechanism, so that the barrel, drum, or container cannot revolve unless the guard enclosure is in place."

GUARD ENCLOSURE KIT #	DESCRIPTION	GATE SWITCH
GEK-456-1	Fits Hydra-Lift Drum Roller with 1-phase electric motor	AC
GEK-456-3	Fits Hydra-Lift Drum Roller with 3-phase electric motor	AC
GEK-456-E1	Fits Hydra-Lift Drum Roller with Explosion-proof 1-phase electric motor	AC
GEK-456-E3	Fits Hydra-Lift Drum Roller with Explosion-proof 3-phase electric motor	AC
GEK-456-A	Fits Hydra-Lift Drum Roller with Air motor	AIR



Copyright 2025 - Morse Mfg. Co., Inc.

Series 456 Spec Sheet