

Heavy-Duty Kontrol-Karrier with 3-Piece Drum Holder Model 185G-HD

Lift and Dispense Drum with Your Hoist or Crane

Heavy-Duty Kontrol-Karriers 1500 Lb. (680 kg) Capacity

- MADE IN
- Attach to your hoist or crane for quick, sure below-hook drum handling USA
 - Provides controlled high-level pouring above your reach
 - Allows 360° drum tilt control in both directions
 - Saves time, reduces waste, and improves productivity

Custom versions available

- Longer arms for use with Drum Cone
- Nested lifting point to reduce required head room
- USDA approved epoxy or "steel-it" paint

Morse model 185G-HD Heavy-Duty Kontrol-Karrier has a 12' (366 cm) long loop of pull chain with 6' (183 cm) drop for you to control drum tilting 360° in either direction. Dispense a drum overhead with your crane or hoist.

We recommend the MORStop™ Tilt-Brake option to automatically hold the drum tilt angle unitl you move it. This prevents a partially full, unbalanced drum from turning out of control, even when the contents shift from one end to the other.

Can also be ordered with Hand Crank or Hand Wheel option for use only within reach of operator.



> Kontrol-Karrier Video < <</p>

Model 185G-HD

Heavy-Duty Kontrol-Karrier with 3-Piece Drum Holder

- + For 22.5" (57.2 cm) diameter steel drum
- Accepts Diameter Adapter

for 19" (48.3 cm) diameter drum

- Bolt-on Top Rim Clamp Option Bracket Assembly Option for a plastic or fiber drum
 - · Has chain wheel controlled tilt with 60:1 gear ratio and safety covered gears
 - Stands upright on foot support
 - Handles drum with drum faucet in place

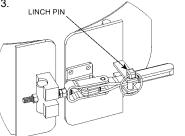
 Capacity: 1500 Lb. (680 kg) full-drum 800 Lb. (363 kg) half-full drum

Half-full rating is an indication of capacity for tilting an unbalanced, bottom-heavy drum. A partially full drum with unbalanced and shifting load is harder to tilt than a full drum.

Steps for Use of Model 185G-HD Heavy-Duty Kontrol-Karrier with 3-Piece Drum Holder

- 1 Start with Kontrol-Karrier on floor. Attach off-center lifting point of Kontrol-Karrier to your hoist hook, then move to drum.
- Raise your hoist to lift Kontrol-Karrier. 2 Mate Kontrol-Karrier's drum holder to middle of drum.
- Secure drum holder to drum between 3 drum ribs... no tools are needed. To secure drum, pull linch pin, 3 open toggle clamp and swing both hinged bands to open position. Push Kontrol-Karrier against drum so that drum holder encircles drum. Close two hinged bands around drum, latch toggle clamp and insert linch pin.





- 4 Transfer hoist hook to centered lifting point, then lift Heavy-Duty Kontrol-Karrier and drum, with your hoist.
- 5 To control drum turning, pull down one side of chain loop while letting out the other. To prevent drum rotation, criss cross pull chain and insert in slots of chain lock

If drum handler has factory installed MORStop[™] Tilt-Brake Option, there is no need to hold tension on chain loop. Braking is immediate and self actuating

To add MORStop[™] Tilt-Brake, order Kit # 3900-P for customer to install.

- After pouring is complete, rotate 6 drum back to vertical position and lower hoist to return to floor.
 - To remove drum from Heavy-Duty Kontrol-Karrier, pull linch pin, open toggle clamp and swing both hinged bands to open position.

(315) 437-8475





Spec Sheet F185G-HD

ervice@morsedrum.com

7

(Updated 23 Dec, 2021)

103 Kuhn Rd.

Syracuse, NY, 13208 USA





Heavy-Duty Kontrol-Karrier with 3-Piece Drum Holder Model 185G-HD


Options and Accessories

Top Rim Clamp



Install **Top Rim Clamp Kit 4560B-P** to safely handle a RIMMED 30-gallon to 55-gallon (114 to 210 liter) size plastic drum. Grips upper drum rim to prevent slipping length-ways.

MORStop[™] Tilt-Brake Automatically prevents unwanted drum tilting



Option # 3900i-P

We recommend the factory installed MORStop[™] Tilt-Brake Option on Kontrol-Karrier to automatically hold the drum tilt angle until the operator turns the drum

Kit # 3900-P

MORStop[™] Tilt-Brake Kit for customer to install on existing model 185G-HD



Install Bracket Assembly Kit 4556-P to prevent drum from slipping length-ways. Required to safely handle a RIMLESS 55-gallon (210 liter) plastic drum. Also recommended to more securely hold fiber drum. Adjusts for 31" to 39" (78.7 to 99 cm) tall drum.

Hand Wheel to turn drum

Option # X03-185

Part # 2685-P

Factory installed 16" (40.6 cm) Diameter Hand Wheel with speed knob

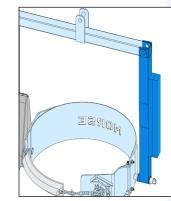
Hand Wheel for customer to install



This **Diameter Adapter** allows you to handle a 19" (48.3 cm) diameter drum with model 185G-HD. Simply place Diameter Adapter into the drum holder. When dispensing is complete, simply lift Diameter Adapter out of drum holder to return to handling a 55-gallon (210 liter) drum.

Model 55/30-19GR Diameter Adapter for 18.5" to 19" (47 to 48.25 cm) diameter drum

Counter Weight to keep unit level




Option # 4622i-P

Factory installed Counter Weight keeps Heavy-Duty Kontrol-Karrier hanging plumb, even without drum in the holder.

Kit # 4622-P

Counter Weight Kit for customer to install on model 185G-HD.



Factory installed 9" (22.9 cm) Diameter

Hand Crank for customer to install

Hand Crank to turn drum

Option # X02-185

Hand Crank

Part # 5U-P

morsedrum.com

Copyright 2021 - Morse Mfg. Co., Inc.

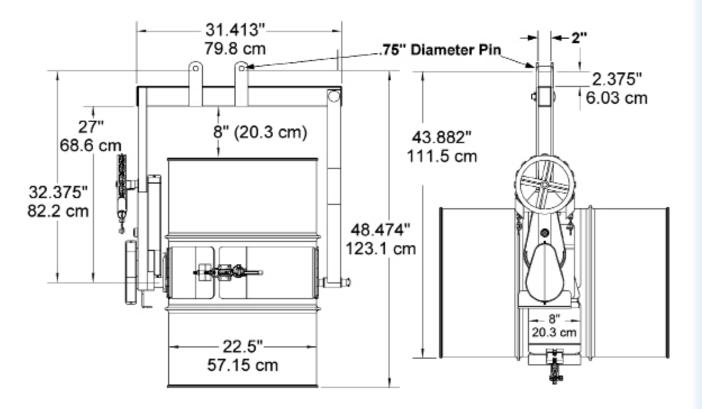
Diameter Adapter for 30-gallon (114 liter) drum

MADE IN USA



Heavy-Duty Kontrol-Karrier with 3-Piece Drum Holder Model 185G-HD

Dimensions



NOTE: Standard loop of pull chain extends approximately six feet below the chain wheel

morsedrum.com Copyright 2021 - Morse Mfg. Co., Inc. MADE IN USA