

### Model 285A-HD

Forklift-Karrier

Serial Number 420550 to Current

### morsedrum.com

### **CONTENTS**

- Receiving Procedures
- Warranty
- Safety Information
- Machine Description
- Accessories
- Operating Instructions
- Maintenance
- Dimensions to Calculate Lost Load

### **Receiving Procedures**

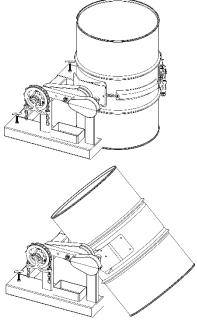
Every Morse drum handler is inspected prior to shipping. However, damage may be incurred during transit.

- Check for visible damage. If you choose to accept damaged freight, always sign noting the damage on the BILL OF LADING.
- Document the damage and have the truck driver sign. We recommend keeping a digital camera at your receiving dock for this purpose.
- Open packages expeditiously to check the condition of the goods.
  There is only a 24 hour window to notify the carrier of any concealed damage.
- IMMEDIATELY REPORT ALL DAMAGE TO THE SHIPPING COMPANY! Then you may contact Morse for assistance with your freight claim.
- Morse Manufacturing will not be held responsible for any damaged freight that is not signed for as damaged.

Delivery to non-business addresses without a loading dock result in additional freight charges. Residential delivery fees, inside delivery fees, re-delivery charges, and lift gate services will be added by the truck line, and are non-negotiable.

#### **Limited 2 Year Warranty**

Morse drum handling equipment is guaranteed against defects in workmanship or materials for **TWO YEARS** when used properly within its rated capacity. The warranty does not cover wear from normal use



or damage from accident or abuse. Motors and other purchased parts carry the warranties of their manufacturers.

For warranty claims, contact your Morse Dealer to obtain a return authorization number, and for return freight advice. Return freight must be prepaid.

In all instances, liability is limited to the purchase price paid or to repairing or replacing the product. Customer assumes liability for any modifications, unauthorized repairs or parts substitution.

#### **Safety Information**

While Morse Manufacturing Co. drum handling equipment is engineered for safety and efficiency, a high degree of responsibility must be placed upon the machine operator to follow safe practices, based primarily on common sense, upon which true safety depends.

Failure to follow the safety precautions in this manual can result in personal injury or property damage. Observe the same precautions as with similar machinery where carelessness in operating or maintenance is hazardous to personnel. Carefully read the safety precautions below and throughout this manual.



### Model 285A-HD

### Forklift-Karrier

#### Serial Number 420550 to Current



morsedrum.com



**DANGER** - Indicates a situation which, if not avoided, will result in serious injury or death. This signal word is limited to the most extreme situations.



**WARNING** - Indicates a situation which, if not avoided, could result in serious injury or death.

**CAUTION** - Indicates a situation which, if not avoided, can result in damage to the machine.

***	CAUTION - Do Not Transport with Drum Raised - ALWAYS LOWER THE DRUM HOLDER TO LOWEST POSITION BEFORE TRANSPORTING. The unit can become unstable when transporting with a raised load.
<u> </u>	WARNING - The Forklift-Karrier™ is designed to handle one drum of the types listed at in Machine Description. DO NOT attempt to handle any other type of drum or object. DO NOT exceed the weight capacity of 1500 Lb. (680 kg). Exceeding these ratings is unsafe and could result in equipment damage, excessive wear or awkward handling.
<u> </u>	WARNING - Do Not Modify the Unit - Under no circumstances should any modifications be made to the Morse machinery without factory authorization. Any modifications may void the warranty. This machine was designed to perform a specific job and alterations may result in injury to operator or machine.
1	WARNING - No Loose Fitting Clothing - Wear close-fitting clothing and safety equipment appropriate to the job. Loose fitting clothing may become caught on the machinery and cause severe personal injury.
<u> </u>	CAUTION - Wear Safety Shoes - Wear safety shoes with non-slip soles and hard toe protection.
<u> </u>	CAUTION - DO NOT allow drum to impact on floor, ground, or dumping station, etc.
1	WARNING - This product can expose you to chemicals including barium sulfate, cobalt, titanium dioxide, and 2-methylimidazole, which are known to the State of California to cause cancer, and bisphenol-A, which is known to the State of California to cause birth defects or other reproductive harm. For more information go to <a href="https://www.P65Warnings.ca.gov">www.P65Warnings.ca.gov</a>



### morsedrum.com

### Model 285A-HD

Forklift-Karrier

Serial Number 420550 to Current

### **Machine Description**

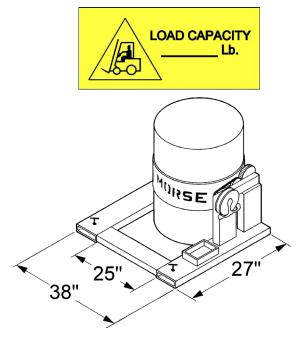
Model 285A-HD Forklift-Karrier<sup>TM</sup> is designed to lift, transport, and dispense a ribbed 55-gallon (210 liter) steel or fiber drum 22" to 23.5" (56 to 59.7 cm) in diameter.

Maximum full-drum capacity is 1500 Lb. (680 kg). Capacity is derated to 800 Lb. (434 kg) for a half-full drum. Half-full rating is based on the tilt mechanism's capacity for handling an unbalanced bottom-heavy drum.



### **Important**

- Please read all instructions thoroughly before attempting to operate your new Morse drum handler.
- When loading, unloading, operating, or maintaining your MORSE drum handler, always use care and good judgment. Maintain secure footing and a firm hold. Keep hands and loose clothing away from all moving parts. Never allow anyone to be below any part of a raised drum handler or drum. Read operating instructions and review pictures in the sales brochure before operation.
- 3. This model is a front-end attachment for a forklift, OSHA recommends that "... the truck (forklift) be marked to identify attachment(s) and show approximate weight of truck and attachment combination at maximum elevation with load laterally centered." See center of gravity dimensions for calculating lost load on your equipment.





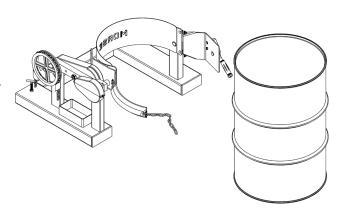
### morsedrum.com

#### Forklift-Karrier

#### Serial Number 420550 to Current

### **Operating Instructions**

- Before sliding forklift forks into fork tubes, adjust forks to inside spread of 25" (63.5 cm) minimum. Lock forks into position on forklift carriage.
- Drive forklift forward to slip forks into fork tubes. Tighten tee screws to secure Forklift Karrier to forks.
- Release cinch chain and hang loose end from upright peg on front of gear block. Swing ratchet hinge plate to open position.
- Drive forklift with Forklift Karrier near floor level to position drum holder (saddle) band around middle of drum between ribs.
- Drape cinch chain across front of drum and insert one link into notch on ratchet handle (shown right). Turn ratchet handle clockwise to tighten cinch chain around drum.
- Remove pull chain from chain box on base frame and place end of loop near operator's seat.



### **Operating Instructions** Continued

- Raise forks to clear floor and transport drum in vertical position to dispensing location.
- To pour drum: pull on chain, rotating drum to angle required for dispensing. To control pouring angle of drum, pay out one side of chain and pull the other side to prevent drum from free-wheeling.
- If Heavy-Duty Forklift-Karrier™ is equipped with MORStop™ Tilt-Brake, there is no need to hold tension on both sides of chain loop. Braking is immediate and self-actuating, without additional steps by the operator. To add MORStop™ Tilt-Brake to your Forklift-Karrier™, order kit 3900-P for field installation.
- 10. When dispensing is completed, rotate drum back to vertical and return drum. While transporting, ensure that drum is raised away from floor to prevent drum bottom from interfering with a pallet or other obstacle.

# **PAWL** NOTCH CINCH CHAIN **RATCHET HANDLE**

RATCHET HINGE PLATE

#### Maintenance

Periodic inspection for the general condition of structural and mechanical components is imperative for safe and efficient operation.

- Lubricate gear teeth and roller chain.
- Clean and oil ratchet, pawl and other moving parts periodically. Clean and lubricate more often in environments where dust, dirt or other foreign particles will effect the performance of moving parts.
- Periodically inspect all moving parts, framework, drum holder and contact areas for signs of wear, fatigue, or loosening. Tighten, adjust, or replace parts as necessary to prevent failure and maintain proper function.
- Worn or damaged parts must be properly replaced with the correct, genuine Morse parts.



### Model 285A-HD

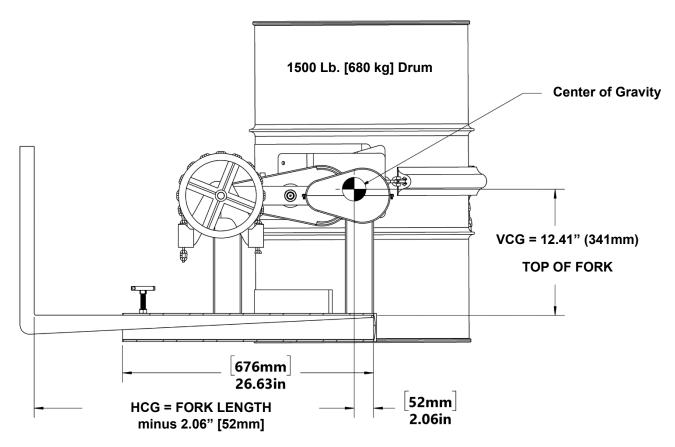
Forklift-Karrier

Serial Number 420550 to Current

## morsedrum.com

#### **MORSE MODEL 285A-HD**

Center of gravity shown for Morse attachment combined with maximum weight drum: 1672 Lb. (758 kg) applies to models: 285A-HD, 285A-HDSS and 285G-HD. Approximate net weight 180 Lb. (92 kg)



(DIMENSIONS ASSUME FORKS ARE TOUCHING FORK TUBE END CAPS)